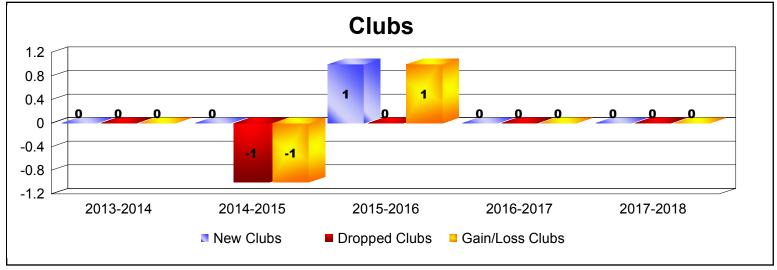
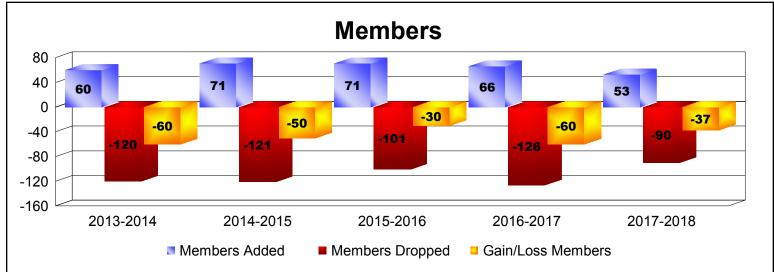
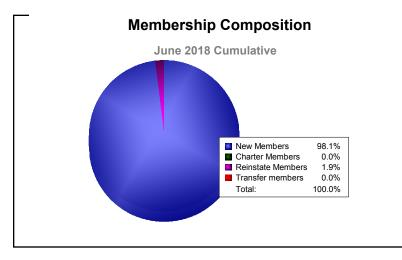
District 107 O

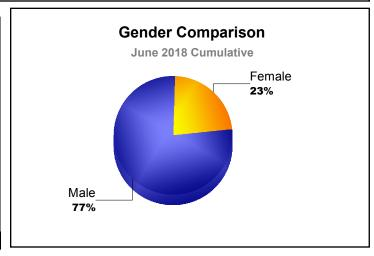
As of June 2018 Cumulative

Year	New Clubs	Dropped Clubs	Gain/ Loss Clubs	New Members	Charter Members	Reinstate Members	Transfer Members	Total Member Added	Total Members Dropped	Gain/ Loss Members
2013-2014	0	0	0	56	0	3	1	60	-120	-60
2014-2015	0	-1	-1	69	0	0	2	71	-121	-50
2015-2016	1	0	1	47	23	0	1	71	-101	-30
2016-2017	0	0	0	58	6	1	1	66	-126	-60
2017-2018	0	0	0	52	0	1	0	53	-90	-37
Average	0	0	0	56	6	1	1	64	-112	-47









MBR0065 Page 1 of 1 8/27/2018 9:22:23AM